

How to pay your bill

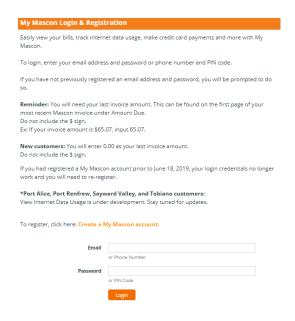
The easiest way to pay your Mascon bill is to pay by credit card online using our MyMascon portal.

There are many other simple ways to pay as well:

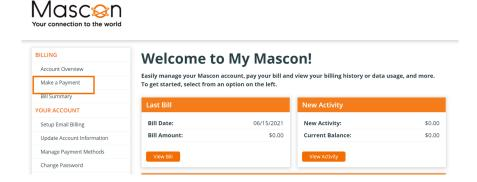
- Online banking through your bank. Just add Mascon as a Payee (Mascon Cablesystems) and your 6 digit Mascon account number. For example: 000-999999.
- Make payments directly at the bank using your 6 digit Mascon account number.
- Set up autopayments from your bank or credit card.
- Call Mascon at 1-866-832-6020 to pay via credit card or VISA/Mastercard Debit.
- Mail in your payment to our <u>main office</u>.

On MyMascon:

1. Log in to **MyMascon**. If you don't have an account, **register for one now**.



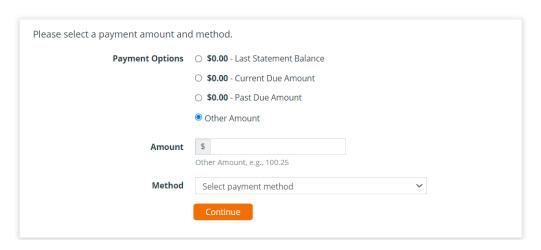
2. Select the make a payment tab in the top left under billing.





3. Select a payment amount and method, then click continue.

Make a Payment



4. Fill in your information, then click submit payment.

